
# EXPERIENCE ANEW DIMENSION





# INNOVATION'S NEW WORLD ORDER

Uniting timelessness and technology, Japan is a world of contrasts where the traditional and the modern are skilfully bound together. Combined with its rich culture and renowned artisanal craft, Japan prides itself on meticulous, flawless results.

Meet the Lexus IS, a luxury sport sedan that honours the traditions of Japanese craftsmanship and innovation. The new IS 300h F SPORT Mode Black combines imaginative technology and leading driving dynamics in one evocative design, resulting in uncompromising attention to detail that allows the driver to enjoy a comfortable driving experience with exceptional performance.

From the luxurious interior to the eye-catching exterior, the touch of our *Takumi* craftsmen has been applied to every inch of this sporty sedan.



# TAKING CHARGE

The Lexus IS hybrid range merges the pinnacles of traditional technology with the latest in hybrid vehicle innovation.

The Lexus IS is fitted with an advanced Lexus petrol-electric hybrid engine, which uses a revolutionary Self-Charging Hybrid system that produces electrical energy every time the brake pedal is pushed down. This means that the Lexus IS hybrid is always charged and ready for eco-friendly adventures. The Lexus IS range is fuel-efficient and produces zero emissions when in Electric Vehicle mode.

# SUPERIOR TRACK RECORD

Inspired by an ancient Japanese philosophy that blends skill and spirit, the Lexus IS is as smooth to drive as it is exhilarating. The combined power from the 2.5-litre petrol engine and the nickel-hydrogen battery system is 164kW and torque is rated at 221Nm. An Electronically-Controlled Continuously Variable Transmission (ECVT) maximises both efficiency and performance.

When it comes to extraordinary engineering, there's no other option but to go all in. Countless hours were spent calculating the camber and radius of every corner to engineer what could be the most demanding testing ground in the world: the Shimoyama track in Japan. The newly designed Lexus IS, the first to be honed on this track, has been refined even further by our *Takumi* masters to create optimal agility and give the most linear response possible. The reinforced chassis also offers a more controlled driving experience, especially around corners, making the driver feel more empowered behind the wheel. With all this in mind, the new Lexus IS line-up delivers a connection between vehicle and driver that's more visceral than ever before.







With unparalleled commitment to handcrafted perfection, there's beauty to be found in every detail. From any angle, the new IS could be nothing else but a Lexus. Its muscular fenders, straight-line-type rear combination lamps sporting an "L" motif, and three-dimensional bumper garnishes add to its presence on the road.



# **EXTERIOR**

# FEATURES

### A ALLOY WHEELS

With 18-inch alloy wheels on the IS 300h SE model and a striking 5-twin-spoke design, you'll cruise into a new dimension of confidence and class every time you drive your Lexus IS sports sedan.

# B **MOONROOF**


Take control with the electric, tilt and slide glass moonroof that allows you to decide how much moonlight or sunlight you want shining through your Lexus IS. You can also decide on how much fresh air you desire with our convenient one-touch control.

### C REAR COMBINATION LAMP

The Lexus IS features a rear combination lamp, designed with L-shaped lightbars, giving your vehicle an exclusive Lexus flare that sets it apart from other sports sedans. The ultramodern tail lamps create a continuous line across the back of the car, creating a wider and more aggressive appearance, making it the envy of every vehicle on the road.

## D **POWER BOOT**

The Lexus IS is as elegant in form as it is in function, and the boot is no exception. The power boot can be operated remotely for your convenience, and also features locking sensors to ensure you never forget your keys inside your Lexus or find yourself locked out. The boot also has a locked-linked system which unlocks automatically when the doors are unlocked, plus there's an emergency release lever installed inside for even more peace of mind.









# STEP INTO SOPHISTICATION

The new Lexus IS combines its modern artisanal design with exceptional luxury. Guided by *Omotenashi*, the Japanese philosophy of hospitality and comfort, the exquisitely handcrafted interior is both contemporary and welcoming.

The centre display now offers both touch operation and remote operation for enhanced usability. Further refining the driving experience, a Dual-Zone Climate Control system features individual settings to allow the driver and front passenger to adjust their preferred temperatures.

Seating throughout the Lexus IS is as adaptable as it is striking. The low-set, 8-way power-adjustable front seats provide peak comfort, while standard 60:40 split fold-down rear seats provide remarkable versatility. A rear seat reminder system is available as an addition — it displays a message to prevent the driver from exiting the vehicle with their belongings left in the rear seats, when a rear door is opened and closed.



# INTERIOR FEATURES



### **MYLEXUS APP**

Experience greater connectivity with your Lexus IS by using the MyLexus App. When drivers use the app, they open up a whole new world of personalised offerings and customisable features, which include Wi-Fi, roadside assistance and more. See the back of the brochure for more information.



# STEERING WHEEL CONTROLS

Without having to take your hands off the wheel, you can control audio, use voice command features, access cruise control and much more. Additionally, the 3-spoke leather steering wheel, inspired by the Lexus LFA, has finger rests which make steering more precise.



### **REMOTE TOUCH**

Enter a new dimension of intuitive driving with remote touch and touchscreen functionality. With single-press confirmation, drivers are able to interact with the central multimedia screen display which makes it easy and convenient to control the new Lexus IS. The centre display now offers both touch operation and remote operation for enhanced usability.



# **DUAL-ZONE CLIMATE CONTROL**

In the Lexus IS, both the driver and the front passenger can adjust the temperature to suit their needs, using the Dual-Zone Climate Control system. Individual temperature controls offer a new level of independence during trips.



### **DRIVE MODE SELECT**

In the Lexus IS, vehicle performance can easily be fine-tuned using Drive Mode Select. Decide between Eco mode for reduced emissions, Sports/Sports S+mode for amplified responsiveness and exhilaration or Normal mode for everyday driving.



# **CRAFTED LEATHER\* SEATS**

The meticulously crafted leather seats in the Lexus IS strike the perfect balance between sophistication and comfort, ensuring that the driver feels supported on every journey.

\*Available on select models only.

Images shown for illustrative purposes only.

South African vehicle specifications may differ.



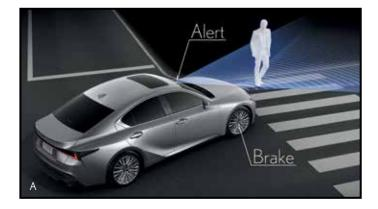
# WHERE SAFETY AND

SOPHISTICATION MEET

We bring the same care and attention to the Lexus IS safety features as we do to its design and performance.

With the Lexus Safety System+ 2.5, you can enjoy true peace of mind thanks to a class-leading integrated suite of the most advanced active safety features ever included in a Lexus. These cutting-edge technologies, such as our Pre-Crash System (PCS), have been evolved to provide even greater safety and confidence.

# SAFETY FEATURES







# A PRE-CRASH SYSTEM

With enhanced radar and camera capabilities, this system now features intersection support for increased safety for pedestrians and vehicles. It can also help to detect the vehicle ahead, a preceding bicyclist in daytime, and a preceding pedestrian in both daytime and low-light conditions. Should the system detect a potential frontal collision, it can help provide steering assistance and automatically brake the vehicle to a stop.

# **B LANE TRACE ASSIST**

Lane Trace Assist with steering vibration helps the driver keep their vehicle centred in the lane, it can even provide steering assistance. Designed for added convenience and to help reduce driver strain, the system can also be used in traffic and on highways with gradual curves.

# C ALL-SPEED ADAPTIVE CRUISE CONTROL

Our cruise control technology now helps to detect an upcoming curve and can lower your speed accordingly. It also helps you maintain a preset speed and following distance from the vehicle ahead. Whether at highway speeds or in stop-and-go traffic, the system is designed to detect if you get closer than the preset distance and can automatically slow your vehicle – even to a complete stop.

# SAFETY FEATURES







# D LED AUTO HIGH-BEAM HEADLIGHTS

To help provide greater visibility for you as well as other drivers, Intelligent High-Beams offer added illumination to help keep you focused on the road. When the road ahead is clear, the system defaults to high-beam mode, then temporarily switches to low beams when it detects the headlamps or tail lamps of vehicles ahead.

# **F BLIND SPOT MONITOR**

Blind Spot Monitor with Rear Cross Traffic Alert detects vehicles in adjacent lanes that are not visible on the door mirrors. If the driver is indicating to change lanes and a vehicle enters the blind spot, a warning signal appears on the relevant door mirror.

# F PARK DISTANCE CONTROL WITH CLEARANCE SONAR

The Park Distance Control detects objects around the Lexus IS and alerts the driver with a display indicator or a buzzer to prompt immediate action. It's combined with the cutting-edge clearance sonar indicator which intuitively displays the exact position of an object in relation to the car for optimum perceptiveness.

# UNPARALLELED TECH LEXUS' COMPETITIVE EDGE



# TECHNOLOGICAL FEATURES





# ANDROID AUTO

With Android Auto, you can now seamlessly cast your device's interface onto the vehicle's multimedia display. Play your music, send messages and navigate via your favourite apps.

# **APPLE CARPLAY**

With Apple CarPlay integration, you can access the same familiar interface from your iPhone through the vehicle's touchscreen multimedia display. Simply connect your iPhone to get directions, make calls, send and receive messages via Siri<sup>®</sup>, and get access to your favourite apps like Waze, Spotify and Apple Audiobooks<sup>TM</sup>.

# PANORAMIC VIEW MONITOR

The new IS offers passionate design with optimal visibility, as seen in the available Panoramic View Monitor. Four high-resolution cameras mounted on the front, sides and rear of the vehicle give the driver a bird's-eye view of the near environment. Moving View and See-Through View options create a composite image of the vehicle's surroundings as on-screen guides assist with parking and tight manoeuvring.



# THE The FSPC elements of is it hugely Mode Black to-day abil CHANGER CHANGER The FSPC elements of is it hugely Mode Black to-day abil CHANGER The FSPC elements of is it hugely Mode Black to-day abil The FSPC elements of is it hugely Mode Black to-day abil CHANGER The FSPC elements of is it hugely Mode Black to-day abil The FSPC elements of is it hugely Mode Black to-day abil The FSPC elements of is it hugely Mode Black to-day abil The FSPC elements of is it hugely Mode Black to-day abil The FSPC elements of is it hugely Mode Black to-day abil The FSPC elements of is it hugely Mode Black to-day abil The FSPC elements of is it hugely Mode Black to-day abil The FSPC elements of is it hugely Mode Black to-day abil The FSPC elements of is it hugely Mode Black to-day abil The FSPC elements of is it hugely Mode Black to-day abil The FSPC elements of its interpretable to the property of the property of

The F SPORT, with its inspired design, combines all the necessary elements of a great sports car, worthy of any opponent. Not only is it hugely exciting to drive, but the Lexus IS 300h F SPORT Mode Black also effortlessly blends genuine practicality and day-to-day ability.

From new accent stitching along the dash to larger circular air vents reminiscent of jet turbines, the new IS 300h F SPORT Mode Black features have been carefully considered. Elevating the impressive interior even further, it offers distinctive ornamentation crafted with laser etching to maximise its tactical qualities.

The slimmer LED headlamps with integrated Daytime Running Lights are mirrored by the sweeping lines of the masterfully embossed Lexus IS 300h F SPORT interior door panels.

# F SPORT FEATURES



### F SPORT BADGE

Although discreet, the F SPORT logo is a badge of distinction. The "F" refers to the birthplace and primary testing site of our high-performance F SPORT vehicles: Fuji Speedway, located near Mount Fuji.



### WHEELS

These 19-inch F SPORT exclusive forged aluminium wheels are now available. Ultra-slim Y-shaped spokes and large diameter wind holes give the vehicle a new sporty image.



# F SPORT GRILLE

The grille features the mesh pattern that has been used for all F SPORT models, enhancing the brand's sporty image. The lower grille construction incorporates RC-F inspired air intakes strengthening its sporty image.



REAR SPOILER

An exclusive rear spoiler with Piano Black paint has been adopted to differentiate from the other models. The rear spoiler is provided to reduce air turbulence and enhance stability and controllability.



F SPORT STEERING WHEEL

Featuring a handcrafted wood and aluminium F SPORT heated steering wheel, you'll sense a special kind of connectedness every time you take this 3 spoke leather steering wheel in your hands. Finished in perforated leather, the F SPORT gearshift design matches the steering wheel to create an exciting sports ambience.



F SPORT PEDALS

Offering excellent grip characteristics, aluminium pedals reflect the motorsport design heritage of the FSPORT model.

Engine and Drivetrain	Lexus IS 300h F Sport Mode Black	Lexus IS 300h SE
Adaptive Variable Suspension (AVS)	Standard Standard	
Bore x Stroke (mm)	90.0 x 98.0	90.0x98.0
Driven Wheels	RWD	90.0x90.0
Fuel System	Petrol Hybrid-EFI	Petrol Hybrid-EFI
Maximum Power (kW @ r/min)	133@6000	133@6000
Maximum Torque (Nm @ r/min)	221@4200-5400	221@4200-5400
,		
Number of Cylinders and Arrangement		Inline-4 Push Start
Starting System	Push Start	
Suspension (Rear)	Multilink	Multilink
Total System Output (kW)	164	164
Transmission	ECVT	ECVT
Suspension (Front)	Double Wishbone	Double Wishbone
Paddle Shift	Standard	Standard
Engine capacity (litre)	2.5	2.5
HV Battery Type	Nickel-Metal Hydride	Nickel-Metal Hydride
Exterior Features		
Daytime Running Light	Standard-LED	Standard-LED
Door Outside Handles	Black-Smart Entry	Colour Coded-Smart Entry
Front Bumper	F SPORT	Colour Coded
Headlights	LED-Auto High Beam	LED-Auto High Beam
Headlamps Cleaner	Standard	Standard
Headlamp Levelling	Standard-Automatic	Standard-Automatic
Light Control System	Autocut	Autocut
Luggage Boot / Rear Door	Standard	Standard
Side Mirrors	Mode Black, Power, Auto-Retractable, Electrochromatic, Memory, Blind Spot Monitor (BSM), Heated, Reverse-linked Tilt	Colour Coded, Power, Auto-Retractable, Electrochromatic, Memory, Blind Spot Monitor (BSM), Heated, Reverse-linked Tilt
Front Grille	F SPORT	Black
Rear Bumper	F SPORT	Colour Coded
Rear Lights	LED + Bulb Type	LED + Bulb Type
Rear Fog Lamp	Standard	Standard
Front side Glass	UV cut, Water Repellent	UV cut, Water Repellent
Front Window Wiper	Auto, Rainsensing	Auto, Rainsensing
Interior Features	, ada, ransoning	rate, rainsensing
Package trim and Tonneau cover		Standard
Coat Hook	Standard-2	Standard-2
Clock	Standard-Analogue with GPS, Digital Meter	Standard-Analogue with GPS, Digital Meter
Cupholders	Standard-Analogue with 913, Digital Meter	Standard-Analogue with Gr. 3, Digital Pieter  Standard-4
Door Scuff Plate	Standard-Stainless Steel	Standard-Stainless Steel
Floor Carpet Trim Front Headrest	Carpet	Carpet
	Adjustable	Adjustable
Rear View Mirror	Electrochromatic (EC)	Electrochromatic (EC)
Key Reminder Warning	Standard-Buzzer	Standard-Buzzer
Meter Illumination Control	Standard Co. J. J.	Standard Co. L. L.
Overhead Console	Standard (0.40)	Standard (0.40)
2nd Row Seats	60:40	60:40
Seat Trim	Synthetic Leather + Mode Black Ultra Suede	Smooth leather
Shift Lever & Knob	Leather, F SPORT	Leather
Steering Wheel	3 Spoke/F SPORT, Wood+Heater, Mode Black	3 Spoke/Leather
Centre Console	Standard-Box, Ultra Suede, Mode Black	Standard-Box

Safety	Lexus IS 300h F Sport Mode Black	Lexus IS 300h SE
Airbag On-Off Switch	Standard	Standard
Anti-Theft System	Siren/Alarm,Intrusion Sensor, Tilt Sensor	Siren/Alarm,Intrusion Sensor, Tilt Sensor
Auto Door Lock	Standard-Speed Dependent	Standard-Speed Dependent
Child Lock	Standard	Standard Speed Dependent
Child Restraint System (ISOFIX)	Standard -	Standard-2
Emergency Brake Signal	Standard Standard	Standard Standard
Parking Brake	Electric	Electric
Front Brake	Ventilated Disc	Ventilated Disc
Front Seat Belts	Pretensioner, Force Limiter, Tension Reducer	Pretensioner, Force Limiter, Tension Reducer
Power Door Lock	Standard	Standard
Pre-Crash System (Brake Synchronised)	Standard	Standard
Rear Brake	Ventilated Disc	Ventilated Disc
Rear Seat Belts	Standard-ELR	Standard-ELR
Seat Belt Warning	Front + Rear/Buzzer + Light	Front + Rear/Buzzer + Light
Wireless Door Lock	Standard-Smart Entry	Standard-Smart Entry
Brake Warning	Standard-Buzzer	Standard-Buzzer
Airbags	Knee, Curtain, Driver, Passenger, Front Side, Rear Side	Knee, Curtain, Driver, Passenger, Front Side, Rear Side
Driver Support Systems		
Tyre Pressure Monitor	Standard-Auto Location	Standard-Auto Location
Park Distance Control	Standard-Front + Rear, Intelligent Clearance Sonar, Support Brake	Standard-Front + Rear, Intelligent Clearance Sonar, Support Brake
Anti-Lock Braking System (ABS)	Standard	Standard
Blind Spot Monitor (BSM)	Standard-With Rear Cross Traffic Alert	Standard-With Rear Cross Traffic Alert
Brake Assist (BA)	Standard	Standard
Electronic Brake Force Distribution (EBD)	Standard	Standard
Hill Assist Control (HAC)	Standard	Standard
Traction Control (TRC)	Standard	Standard
Vehicle Dynamic Integrated Management (VDIM)	Standard	Standard
Vehicle Stability Control (VSC)	Standard	Standard
Drive Mode Select	Standard-Eco, Normal, Sport, Sport S+	Standard-Eco, Normal, Sport
Lane Keeping System	Standard-Steering Vibration, Lane Trace Assist	Standard-Steering Vibration, Lane Trace Assist
Performance		
Top Speed (km/h)	200	200
Fuel Consumption (Combined Cycle) (I/100km)	5.2	5.2
CO2 (g/km)	122	122
Service and Warranty	1-1-1	The Land
Service Interval	12 months / 15,000km	12 months / 15,000km
Warranty	7 years / 105,000km	7 years / 105,000km
Hybrid Battery Warranty	8 years / 195,000km	8 years / 195,000km
Maintenance Plan	7 years / 105,000km	7 years / 105,000km
Wheels and Tyres	7 years 7 103,000km	/ years / 100,000km
	Without (Repair Kit Included)	Without (Repair Kit Included)
Spare Tyre		
Wheels and Tyres	F:235-40R19 Mode Black Aluminium/R:265-35R19 Mode Black Aluminium	F:235-45R18 /R:235-45R18
Styling		
Rear Spoiler	Standard	•
Roof	Moonroof, Tilt & Slide	Moonroof, Tilt & Slide

Convenience	Lexus IS 300h F Sport Mode Black	Lexus IS 300h SE
Cruise Control	Standard-Adaptive, All Speed	Standard-Adaptive, All Speed
Airconditioner	Auto-Dual zone	Auto-Dual zone
Audio System	Mark Levinson <sup>TM</sup> /EMV	Mark Levinson <sup>TM</sup> /EMV
Auxiliary Input	Standard	Standard
Reverse Camera	Display Audio/With guidelines, Panoramic View Monitor	Display Audio/With guidelines, Panoramic View Monitor
Bluetooth	Standard	Standard
Disc type	Standard-DVD	Standard-DVD
Front Armrest	Standard	Standard
Front Seat Adjustment	Driver + Passenger Power/Driver Memory	Driver + Passenger Power/Driver Memory
Front Seat Vertical Adjuster	Driver + Passenger Power/Driver Memory	Driver + Passenger Power/Driver Memory
Light Remind Warning	Standard-Buzzer	Standard-Buzzer
Multi-Information Display	Standard-TFT	Standard-TFT
Navigation System	Standard-EMV	Standard-FMV
Power Socket	Front - 12V	Front - 12V
Power Steering	Electric (EPS)	Electric (EPS)
Electric Windows	All	All
Rear Armrest	Standard	Standard
Seat Heater	Standard-Driver and Passenger only	Standard-Driver and Passenger only
		· ·
Seat Lumbar Support	Driver 2-way, Power	Driver 2-way, Power
Seat Ventilation	Standard-Front only	Standard-Front only
Speakers	Standard-17	Standard-17
Steering Column Adjustments	Power/Tilt & Telescopic	Power/Tilt & Telescopic
Steering Switches	Standard-Audio, Telephone, Info Display, Voice Command, Lane Departure Alert, Adaptive Cruise Control	Standard-Audio, Telephone, Info Display, Voice Command, Lane Departure Alert, Adaptive Cruise Control
Sun Visor	Standard-Mirror with Cover, Ticket Holder Driver + Passenger,	Standard-Mirror with Cover, Ticket Holder Driver + Passenger
USB	Standard-2	Standard-2
Android Auto & Apple CarPlay	Standard	Standard
Lexus Connect Enabled	Standard	Standard
Dimensions and Capacities		
Front Overhang (mm)	875	875
Front Tread (mm)	1580	1580
Fuel Tank Size (L)	66	66
Gross Combination Mass (GCM)	2140	2140
Ground Clearance (mm)	140	140
Gross Vehicle Mass (GVM)	2140	2140
Height (mm)	1435	1435
Kerb Weight (kg)	1700-1735	1700-1735
Length (mm)	4710	4710
Lugagge Capacity (L)	450	450
Rear Overhang (mm)	1035	1035
Rear Tread (mm)	1575	1605
	5.2	5.2
Turning circle (tyres, m)		
Wheelbase (mm)	2800	2800
Width (mm)	1840	1840

# EXTERIOR COLOURS



**083 WHITE NOVA**IS 300h F SPORT Mode Black



1L2 SONIC IRIDIUM IS 300h SE\* IS 300h F SPORT Mode Black\*



8X1 POSEIDON BLUE IS 300h F SPORT Mode Black\*



**085 WHITE QUARTZ** IS 300h SE



223 GRAPHITE BLACK
IS 300h F SPORT Mode Black\*
IS 300h SE\*

TITANIUM CARBIDE GRAY
IS 300h F SPORT Mode Black\*



1J7 SONIC TITANIUM IS 300h F SPORT Mode Black\* IS 300h SE\*



**3R1 MORELLO RED** IS 300h SE\*



1L1 SONIC CHROME IS 300h SE IS 300h F SPORT Mode Black\*



3T5 SOLAR STORM RED
IS 300h F SPORT Mode Black\*

# INTERIOR TRIM COLOURS



OCHER\* IS 300h SE



GINSUMI BLACK
IS 300h F SPORT Mode Black



BLACK IS 300h SE



DARK ROSE\*
IS 300h SE

<sup>\*</sup>Customer order only.

# EXPERIENCE ULTIMATE CONNECTIVITY WITH MYLEXUS

All Lexus vehicles can now be connected to the MyLexus App on your mobile phone, giving you more control of your driving experience and opening up a whole new world of personalised offerings and customisable features so that you can:



# IN-CAR Wi-Fi\*

Connect to Wi-Fi



# **GPS LOCATOR**

Always know your vehicle's GPS location



# LOGBOOK

Have access to a digital logbook



# **DRIVER NOTIFICATIONS**

Important reminders like licence renewal



# **BATTERY HEALTH CHECK**

Check your battery health



# SERVICE BOOKING

Manage your services



# **ROADSIDE ASSISTANCE**

Get real-time roadside assistance



### DRIVER RATING

Receive a driver rating



### **FLEET MANAGEMENT**

Monitor your fleet



# LICENCE RENEWAL

Car licence renewal available

# **AND MORE**

The above features are not all; there are loads of other features available to further enhance driver and guest safety, convenience and comfort, and plenty more to come to make your driving experience better and better with every kilometre.



### FIND OUT MORE AT LEXUS.CO.ZA/MYLEXUS

\*25GB Free data once-off upon activation. Ts&Cs apply. Available in South Africa only.



# LEXUS MAINTENANCE

# INTRODUCTION

At Lexus, we take pride in the advanced engineering and craftsmanship of the vehicles we build. For that reason, our Warranty and Distance Plans are designed to provide Lexus owners with seamless vehicle maintenance and complete peace of mind. The Lexus Warranty and Distance Plans both enjoy full support by Lexus SA and offer customers access to specialised servicing, maintenance and repair at any Lexus dealer in South Africa, Namibia and Botswana.

# **WARRANTY AND DISTANCE PLANS**

To complement its comprehensive Warranty, the IS features a Distance Plan Complete that provides for service and maintenance costs. The option to extend the period of cover is available for both the Warranty and Distance Plan Complete. These options can be discussed with your Lexus dealer. To familiarise yourself with the cover provided by Warranty and Distance Plan on the IS, please consider the information below.

#### WARRANTY

- Duration: 7 Years or 105 000km from original date of sale.
- Cover: Repair or replacement of components that fail or malfunction as a result of manufacturing or material defect.

### **DISTANCE PLAN**

For the Lexus IS, all Distance Plans have been improved. All Lexus IS models are covered by a Distance Plan Complete full Maintenance Plan for 7 Years/105 000km as well as a Comprehensive Manufacturer's Warranty, the IS range has a Hybrid Battery Warranty of 8 Years/195 000km.

Consult with your Lexus dealer for more information on the terms and conditions of the Warranty and Distance Plan Complete offered on the IS.

# **LEXUS LIFE**

Our online magazine, Lexus Life celebrates innovative design, sustainable technologies and premium experiences around the globe.

Download the app from Google Play or the App Store. Keep up to date with all things Lexus here: www.lexus.co.za/lexus-life

Certain vehicle details and specifications contained in this brochure may differ from available models. Toyota Motor Corporation of Japan and Toyota SA (Pty) Ltd. make no warranties, either expressed or implied, concerning the verisimilitude of contained material. Toyota reserves the right to alter any details of specifications and equipment without notice. Waste Tyre Registration Number: TPREG0031GAU.

© 2015 Lexus South Africa\* reserves the right to alter any details of specifications and equipment without notice. Details of specifications and equipment are also subject to change to suit local conditions and requirements. Please enquire at your local Lexus Authorised Dealer of any such changes that might be required for your area.

# EXPERIENCE

AMAZING



Find Lexus South Africa on: f Lexus South Africa @Lexus\_SA lexus\_southafrica For a detailed list of specifications please visit www.lexus.co.za

PMN04T0017 Date January 2025

South African vehicle specifications may differ.